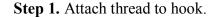


Red Eye Damsel

By Morne Bayman





Step 2. Attach chenille to front of hook and secure with figure of eight wraps.



Step 3. Tie in ribbing material





Step 4. Tie in marabou tail with a pinch loop and take thread forward.



Step 5. Wind the Marabou around the hook shank, but do not twist.



Step 6. Tie off Marabou and clip off excess.



Materials:

Hook: 8 -12 4X Long

Thread: Colour to match Abdomen

Tail: Marabou tips

Abdomen: Marabou colour to match tail. **Thorax:** Dubbing to match Abdomen

Rib: Fine copper/gold wire **Eyes:** Red tuff Chenille

Step 7 and 8. Secure the Marabou with the copper wire and to create segmentation. Spin a thin noodle of dubbing.



Step 9. Wrap the dubbing around the eyes with a figure of eight wraps. Form a small head and whip finish. Trim eyes to length.

